

K10
for Covering

E10

for Elastic band attaching
(with right hand fabric trimmer)

U10

Universal type (basic type)

H10

for Wider hemming Elastic band welting

**E20** 

for Endless spandex elastic band attaching (with manual binder)

for Hemming
(with left hand fabric trimmer)

E21

for Endless spandex elastic band attaching (with air binder)



MF-7823U10B56/UT25

High-speed, Cylinder-bed, Top and Bottom Coverstitch Machine

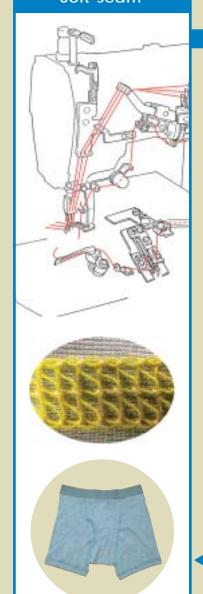
INF-7800 series



The machine performs sewing that matches a broader range of sewing items.

# MF-7800 series

### Soft-seam



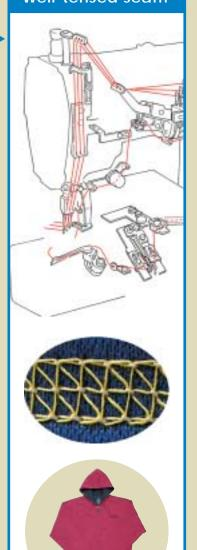
# It is possible to select (change over) the stitch type according to sewing items.

It is now possible to change over the stitch type, such as elastic soft-seams for inner wear and high-quality well-tensed seams for outer

\*No thread tension changing is required. The stitch type can be changed over (soft-seams / well-tensed seams) simply by changing the thread path.

Reduction in the thread tension by half contributes to the production of beautifully-finished seams and the achievement of a satisfactory finish of sewing items which snugly fit the skin. In addition, the machine achieves lower vibration and lower noise in consideration of sewing comfort and ease of handling.

### Well-tensed seam



# Simplified maintenance mechanism


The machine comes with diverse and trouble-free functions in consideration of the shop-floor.

### Commercially-available gauge components are applicable with no additional work.

As a result of the commonality of components, commerciallyavailable components (presser foot, throat plate and needle clamp) are now applicable and easily obtainable.

### A mechanism for preventing the looper thread from twining around the looper thread cam/looper thread cam shaft.

A V-shaped thread catcher has been installed on the looper thread cam bracket to easily clamp the looper thread, which is likely to twine around the cam.




A mechanism where the rotating part of the looper thread cam shaft is covered (hidden) to prevent the looper thread from twining around the cam shaft has been adopted. This mechanism also works to prevent the oil seal from breaking.



### Needle bar stroke conversion mechanism

By changing over the needle bar stroke, penetrating force of the needle as well as thread tension to fit heavy-weight materials (fleece, blankets) can be obtained.

The needle bar stroke can be changed by rotating the eccentric pin. (Changing of parts is not required. Factory-set at the time of delivery: 31mm; for sewing heavy-weight materials: 33mm)





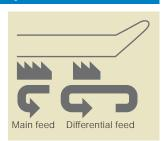





### Differential-feed micro-adjustment mechanism

It is possible to finely adjust the differential feed amount to a best-suited value for the material to be used.

The differential feed ratio is constant even if the stitch length is changed.





### Micro-lifter mechanism

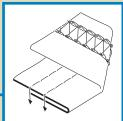
Elastic material or delicate material can be sewn with the presser foot kept slightly raised. This effectively helps reduce the degree of slippage, warpage and damage of the material.



### Comfortable work space

The cylinder bed is designed to provide a comfortable work space, to secure not only a longer distance from machine arm to needle for covering process so as to help reduce the operator's mental pressure, but also an optimum cylinder length for hemming processes so as to ensure improved operability.





## Universal type (basic type)

The machine can be used for the hemming process of the T-shirts, polo shirts and for the covering process.

It is not a specific-purpose model, but a basic one which can be used for a broader range of processes independently.

\*Modification to the K10 (for covering) is easy.







List of gauges

Model name	U10							
Needle gauge	4.8mm	5.6	mm	6.4mm				
Needle clamp	13350509	1335	0301	13350400				
Throat plate	40040514	40040515	40040515 40040516					
(tonque shape of throat plate)	(B type)	(B type)	( D type )	(B type)				
Presser foot asm.	13376058		13375050					
Main feed dog		13431200	13430103					
Differential-feed dog		13433503		13432109				

	Application	Seam	Model No.	Number of needles	Number of threads	Needle gauge (mm)	Stitch length *1 (mm)	Differential- feed ratio	Presser lifting amount *2 (mm)	Max. sewing speed (rpm)
			MF-7822-U10-B48	2	4	4.8				
			MF-7822-U10-B48/UT22	_					5(8)	6,500
	U10		MF-7823-U10-B**			5.6, 6.4				
	Universal type		MF-7823-U10-D56			5.6	0.9 ~ 3.6	1:0.9 ~ 1:1.8		
	(basic type)	MF-7823-U10-B**/UT22	3	5						
			MF-7823-U10-B**/UT25			5.6, 6.4				
			MF-7823-U10-B**/UT25/SS10							

<sup>\*1</sup> Stitch length can be adjusted to 4.5mm at the maximum.

<sup>\*2</sup> Differential ratio can be switched by adjustment.







## For covering

This model is best suited to the covering processes for polo shirts, sportswear and knit outers, etc.

\*Modification to the U10 Universal type (basic type) is easy.







MF-7823K10B56

## List of gauges

Model name	K10					
Needle gauge	5.6mm	6.4mm				
Needle clamp	13350301	13350400				
Throat plate	13352307	13352406				
(tonque shape of throat plate)	(B type only)					
Presser foot asm.	13375	5050				
Main feed dog	13430707					
Differential-feed dog	13432	2901				

Application	Seam	Model No.	Number of needles	Number of threads	Needle gauge (mm)	Stitch length *1 (mm)	Differential- feed ratio	Presser lifting amount *2 (mm)	Max. sewing speed (rpm)
K10 Covering		MF-7823-K10-B** MF-7823-K10-B**/UT22 MF-7823-K10-B**/UT25	3	5	5.6, 6.4	0.9 ~ 3.6	1:0.9 ~ 1:1.8 (1:0.6 ~ 1:1.1)	5(8)	6,500

<sup>\*1</sup> Stitch length can be adjusted to 4.5mm at the maximum.

\*2 Differential ratio can be switched by adjustment.

\*3 The numeric value indicates the lifting amount of the presser foot for top and bottom coverstitch.

The numeric value given in parentheses indicates the lifting amount of the presser foot for bottom coverstitch.

# **H10**





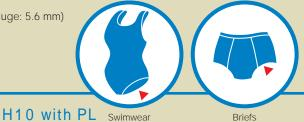
### For wider hemming

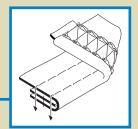
H10: This model is best suited to wider hemming processes for T-shirts, Polo shirts, etc.

(Hemming witdh: Max. 42.9 mm / Needle gauge: 5.6 mm)

### For elastic band welting

H10 with PL: This model is best suited to elastic-band welting for swimwear, briefs, etc. It welts the elastic band which has been overlocked on the garment body. It comes with a cloth puller.











MF-7823H10B56/UT25/PL10

## List of gauges

Model name	H10					
Needle gauge	5.6mm	6.4mm				
Needle clamp	13350301	13350400				
Throat plate	13355706	13355805				
(tonque shape of throat plate)	(B type only)					
Presser foot asm.	4002	7897				
Main feed dog	13430509					
Differential-feed dog	1343	2703				

	Application	Seam	Model No.	Number of needles	Number of threads	→ ⊢ Needle gauge (mm)	Stitch length *1 (mm)	Differential- feed ratio	Presser lifting amount *2 (mm)	Max. sewing speed (rpm)
			MF-7812-H10-B**/UT24	2	3					6,500
			MF-7823-H10-B**/PL10							5,000
	H10		MF-7823-H10-B**/PL11							3,000
	Wider hemming	<b>*</b>	MF-7823-H10-B**/UT25	3	5	5.6, 6.4	0.9 ~ 3.6	1:0.9 ~ 1:1.8 (1:0.6 ~ 1:1.1)	5(8)	6,500
1	Elastic band welting		MF-7823-H10-B**/UT22/PL10	3						
			MF-7823-H10-B**/UT25/PL10							5,000
		1.da	MF-7823-H10-B**/UT25/PL11							

- \*1 Stitch length can be adjusted to 4.5mm at the maximum.
- \*2 Differential ratio can be switched by adjustment.

<sup>\*3</sup> The numeric value indicates the lifting amount of the presser foot for top and bottom coverstitch.

The numeric value given in parentheses indicates the lifting amount of the presser foot for bottom coverstitch.

# For Hemming (with left hand fabric trimmer) T-shirts Polo shirts

This model is best suited to hemming processes for sleeves and the bottoms of T-shirts, Polo shirts, etc. It comes with a left hand fabric trimmer for trimming fabric in parallel, at all times, to the seam with consistency. The upper knife stroke can be adjusted with ease.

The knife drive section is a unit-structure to permit easy removal. The machine is therefore used as a hemming type model without a trimming capability.







MF-7823H21B56

### List of gauges

Model name		H21				
Needle gauge	4.8mm	5.6mm	6.4mm			
Needle clamp	13350509	13350301	13350400			
Throat plate	13445101	40041203	40041204			
(tonque shape of throat plate)		(B type only)				
Presser foot asm.	40039796	4003	9794			
Main feed dog	40041249	4003	2900			
Differential-feed dog	40041233	40040376				
Upper knife		40039364				
Lower knife		40042378				

Application	Seam	Model No.	Number of needles	Number of threads	→ ⊢ Needle gauge (mm)	Stitch length *1 (mm)	Differential- feed ratio	Presser lifting amount *2 (mm)	Max. sewing speed (rpm)
		MF-7822-H21-B48							
		MF-7822-H21-B48/MC36		4	4.8			5(8)	5 500
		MF-7822-H21-B48/UT22	2				1:0.9 ~ 1:1.8 (1:0.6 ~ 1:1.1)		
		MF-7822-H21-B48/UT25							
		MF-7822-H21-B48/UT25/MC35							
H21		MF-7822-H21-B48/UT25/SS10							
Hemming (with left hand		MF-7823-H21-B**				0.5 5.0			3,300
fabric trimmer)	, 1	MF-7823-H21-B**/MC36							
		MF-7823-H21-B**/UT22	3	5	5.6, 6.4				
		MF-7823-H21-B**/UT25			5.0, 0.4				
		MF-7823-H21-B**/UT25/SS10							
		MF-7823-H21-B**/UT25/MC35							

- \*1 Stitch length can be adjusted to 4.5mm at the maximum.
- \*2 Differential ratio can be switched by adjustment.

<sup>\*3</sup> The numeric value indicates the lifting amount of the presser foot for top and bottom coverstitch.

The numeric value given in parentheses indicates the lifting amount of the presser foot for bottom coverstitch.

# For elastic band attaching Briefs Boxer briefs

(with right hand fabric trimmer and tension roller)

This model is best suited to endless flat elastic band sewing processes for briefs, boxer briefs, etc. The right hand fabric trimmer trims the fabric, even at a multi-layered joined part, to produce a beautiful finish with the seam and fabric edge aligned with consistency. The right hand fabric trimmer mechanism is a unit-structure to permit easy installation / removal. This contributes to easier adjustments, such as looper aligning.







MF-7813E10B56/PL11/MC36

### List of gauges

Model name		E10			
Needle gauge	4.0mm	5.6mm	6.4mm		
Needle clamp	13550103	13350301	13350400		
Throat plate	13356001	13356209	13356308		
(tonque shape of throat plate)		(B type)			
Presser foot asm.	40022100	4002	2101		
Main feed dog	13430806	1343	0905		
Differential-feed dog	13433107	3433107 13433206			
Upper knife	40038754				
Lower knife		40038091			

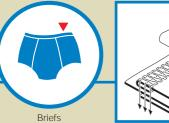
Application	Seam	Model No.	Number of needles	Number of threads	→ ⊢ Needle gauge (mm)	Stitch length *1 (mm)	Differential- feed ratio	Presser lifting amount *2 (mm)	Max. sewing speed (rpm)
		MF-7822-E10-B40	2		4.0				5,500
		MF-7813-E10-B56/PL**/MC36			5.6				5,000
		MF-7813-E10-B**/UT21							
E10		MF-7813-E10-B**/UT23			5.6, 6.4				5,500
Elastic band attaching		MF-7813-E10-B**/UT23/MC35	3	4		0.9 ~ 3.6	1:0.9 ~ 1:1.8 (1:0.6 ~ 1:1.1)	5(7)	
(with right hand fabric trimmer)		MF-7813-E10-B56/UT23/PL10/MC35	3						
ummer)	111.	MF-7813-E10-B56/UT23/PL11/MC35			5.6				5,000
		MF-7813-E10-B56/UT24/PL10/MC35			5.0				3,000
		MF-7813-E10-B56/UT24/PL11/MC35							
		MF-7823-E10-B**		5	5.6, 6.4				5,500

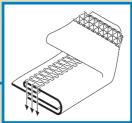
- \*1 Stitch length can be adjusted to 4.5mm at the maximum.
- \*2 Differential ratio can be switched by adjustment.
- \*3 The numeric value indicates the lifting amount of the presser foot for top and bottom coverstitch.

**E20** 

## For endless spandex elastic band attaching

(with manual binder and tension roller)





# **E21**

# For endless spandex elastic band attaching

(with air binder and tension roller)

This model is best suited for sewing elastic bands on briefs. E20 is opened / closed with the knee lever and E21 is opened / closed with the knee switch. The machine comes provided as standard with a tension roller to smoothly sew elastic bands on different-sized garment bodies. The machine flexibly adapts to varying elasticities due to its soft seams.



MF-7823E20B56/PL11







MF-7823E21B56/UT25/PL11

### List of gauges

Model name	E20/21					
Needle gauge	5.6mm	6.4mm				
Needle clamp	13350301	13350400				
Throat plate	13351606	13351705				
(tonque shape of throat plate)	(B type only)					
Presser foot asm.	4003	7398				
Main feed dog	1343	0301				
Differential-feed dog	1343	2307				

### Part No. of binder

Elastic band width (mm)	Part No.					
25	40024766	Option				
30	40024767	Option				
35	40024768	Standard				
40	40024769	Option				

Application	Seam	Model No.	Number of needles	Number of threads	Needle gauge (mm)	Stitch length *1 (mm)	Differential- feed ratio	Presser lifting amount *2 (mm)	Max. sewing speed (rpm)
E20/21		MF-7822-E20-B**/PL11	2	4					
		MF-7822-E21-B**/PL11			5.6, 6.4	0.9 ~ 3.6	1:0.9 ~ 1:1.8 (1:0.6 ~ 1:1.1)	6(7)	5,000
		MF-7823-E20-B**/UT22/PL11	3	5					3,000
	Way.	MF-7823-E21-B**/UT25/PL11							

<sup>\*1</sup> Stitch length can be adjusted to 4.5mm at the maximum.

<sup>\*2</sup> Differential ratio can be switched by adjustment.

<sup>\*3</sup> The numeric value indicates the lifting amount of the presser foot for top and bottom coverstitch.

The numeric value given in parentheses indicates the lifting amount of the presser foot for bottom coverstitch.

### WHEN YOU PLACE ORDERS

Please note when placing orders, that the model name should be written as follows:

### [without automatic thread trimmer]

Stitch type	Code		Tonque shape	Code			
3-needle, bottom coverstitch	13		of throat plate	Code			
2-needle, top and bottom coverstitch	22		B type (standard)	В			
3-needle, top and bottom coverstitch	23		D type		*D: This gives a moderate slack to the needle thread as compared with the standard type B.		
MF78				/			
Application			Needle gauge	Code	Device and attachment Code		
Universal			4.0mm	40	Not provided		
Covering			4.8mm	48	Pneumatic cloth chip suction device MC36		
Wider hemming / Elastic band welting			5.6mm	56	(mechanical valve type)		
Hemming (with left hand fabric trimmer)	H21		6.4mm	64	Cloth puller: Gear type PL10		
Elastic band attaching (with right hand fabric trimmer)			*For model category (13, 23) (3-needle),		- Cioni panori i lattypo		
Endless spandex elastic band attaching (with manual binder)	E20		needle gauge category 40 and 48 cannot be selected.				

E21

### [with automatic thread trimmer]

Endless spandex elastic band attaching (with air binder)

[with automatic thread trim	merj										
Stitch type	Code	Tonque shape		pe	(Code		Thread trimming device				Code
2-needle, bottom coverstitch	12	of the	of throat plate				Electromagnetic type bottom thread trimming device + Electromagnetic type wiper			UT21	
3-needle, bottom coverstitch 13 B type			3 type (standard)		В		Electromagnetic type top and bottom thread trimming device			UT22	
2-needle, top and bottom coverstitch	22						Pneun	natic type I	oottom	thread trimming device +Electromagnetic type wiper	UT23
3-needle, top and bottom coverstitch	23						Pneumatic type bottom thread trimming device +Air blow type wiper			UT24	
							Pneumatic top and bottom thread trimming device		ottom thread trimming device	UT25	
				乀,							
MF78				В		/		/i IT		/	
							) ]				
Application			Code		Nee	dle ga	uge	Code		Device and attachment	Code
Universal			U10		4.8mn		1	48		Not provided	
Covering			K10		5.6mm		1	56		Short stitch device (pneumatic type)	SS10
Wider hemming / Elastic band welting			H10		6.4mm 64			Pneumatic cloth chip suction device	MC35		
Hemming (with left hand fabric trimmer)			H21		*For model category (13, 23) (3-needle), needle gauge category 48 cannot be					(electromagnetic valve type)	IVIC35
Elastic band attaching (with right hand fabric trimmer)					selected.			y 40 carric	n be	Pneumatic cloth chip suction device	MC36
Endless spandex elastic band attaching (with manual binder)			E20							(mechanical valve type)	IVIC36
Endless spandex elastic band attaching (with air binder)				Cloth puller: Gear type			Cloth puller: Gear type	PL10			
				_							

### [Control box / Motor]

Thread trimming device	Control box / Motor					
Device and attachment	SC-500/M50	SC-510/M51				
UT21						
UT22						
UT23						
UT24						
UT25						
UT /SS10						
UT /MC35						
UT /SS10/MC35						

<sup>\*</sup>The maximum sewing speed is less than 5,500rpm when using SC-500/M50.

Cloth puller: Flat type

PL11

### Common specifications (U10, K10, H10, H21, E10, E20, E21)

Model nam	ne	MF-7800 series					
Stitch type		2-needle / 3-needle top and bottom covering stitch					
Needle		UY128GAS #9S ~ #14S (standard #10S)					
		U10, K10, H10, H21	5mm (with top and bottom covering stitch), 8mm (with bottom covering stitch)				
Lift of the presser foot		E10	5mm (with top and bottom covering stitch), 7mm (with bottom covering stitch)				
		E20, E21 6mm (with top and bottom covering stitch), 7mm (with bottom cov					
Stitch pitch adjustmen	it		By dial				
Differential feed adjus	tment		By micro-adjustment mechanism				
Lubrication			Automatic				
Lubricating oil			JUKI MACHINE OIL 18 (equivalent to ISO VG18)				
Feed dog inclination a	djustment	Provided as standard					
Micro-lifter		Provided as standard					
Needle bar stroke conv	verting function	Provided as standard	31mm: at the time of delivery (U10, K10, H10, H21, E10)				
Nocale Bai Stroke conv	orang ranoaon	r rovided as standard	33mm: at the time of delivery (E20, E21)				
Silicon oil tank for nee and needle thread	edle tip	Provided as standard					
Cartridge oil filter		Provided as standard					
	U10	42kg (without device), 44kg (with UT25), 48kg (with UT22)					
	K10	42kg (without device), 44kg (with UT25), 48kg (with UT22)					
	H10	44kg (with UT24/UT25), 47kg (with PL), 53kg (with UT22, PL)					
Weight of the machine head	H21	43kg (without device), 45kg (with UT25), 49kg (with UT22)					
	E10	43kg (without device), 45kg (with UT23), 48kg (with PL), 49kg (with UT21), 50kg (with UT24/PL)					
	E20	50kg (with PL), 56kg (with UT22/PL)					
	E21	48kg (with PL), 50kg (with UT25/PL)					

## Control box / AC servomotor

# SC-510/M51 [High-speed type]

The machine has excellent high-speed sewing performance and a strong cloth-penetrating force. The machine therefore demonstrates a broader range of applicability, from general fabric to extra heavy-weight materials.

The machine has been provided with a high-torque AC servomotor (M51) with an output of 750 W, thereby achieving a sufficient torque performance.

The number of revolutions at startup can be selected from among three different ones (standard, slow, rapid) as the operator desires.

A control box has been provided with a simplified programming capability. Four different programs can be operating at one time. Twenty operation steps can be entered in one program.

For example, devices such as a suction unit can be operated while additional capabilities such as the stacker function can be used with the program.

\*Input / output ports which can be used by the customer as desired (8 input ports and 8 output ports)



Electromagnetic type bottom thread trimming device + Electromagnetic type wiper / Auto-lifter

This is an electromagnetic type bottom thread trimming device / auto-lifter. It is used for processes which do not need top covering.



Electromagnetic type wiper

Electromagnetic type top and bottom thread trimming device /

It is an electromagnetic type automatic top and bottom thread trimming device / autolifter. The machine does not need an air compressor to achieve easy layout changing.



Electromagnetic type top and bottom thread trimming device



Presser lifter drive mechanism magnet 2 Thread trimmer drive mechanism magnet

Pneumatic type bottom thread trimming device + Electromagnetic type wiper / Auto-lifter


This is a pneumatic type bottom thread trimming device / auto-lifter. It is used for processes which do not need top covering



Pneumatic type bottom thread trimming device

Pneumatic type bottom thread trimming device + Air blow type wiper / Auto-lifter

This is a pneumatic type bottom thread trimming device / auto-lifter. It pneumatically handles the needle thread (i.e, places the needle thread above the presser foot) instead of the mechanical wiper.




Air blow type wiper

Pneumatic top and bottom thread trimming device / Auto-lifter

It is a pneumatic automatic thread trimming device / auto-lifter. Since the automatic lift of the presser foot and automatic thread trimming can be activated by lightly depressing the pedal, work efficiency is dramatically increased.



Pneumatic top and bottom thread trimming device



Opension of the property of

# MC35 • 36 Pneumatic cloth chip suction device

MC35 (solenoid valve type), MC36 (mechanical valve type)

Cloth chips trimmed by the hook knife are sucked away using air. So, there is no risk of sewing cloth chips in seams.

MC35 (solenoid valve type) for the servomotor or MC36 (mechanical valve type) for the clutch motor should be selected according to the use of your machine.





Cloth puller: Gear type


This is a gear type cloth puller. It helps feed difficult-to-feed materials to assist smooth sewing.

(Example: Attaching flat elastic bands)



Short stitch device

This is a device for preventing the thread from coming undone at the end of sewing. The device is able to sew condensation stitches by the number specified as desired. It prevents the needle thread from being poorly tensed, which is likely to occur in cases where the amount of condensation is reduced.








The short stitch pitch can be adjusted with ease

Cloth puller: Flat type

This is a flat type cloth puller. It helps feed soft material which requires a higher feeding force to assist sewing. (Example: Hemming)



### Compressed air / Air consumption (with automatic thread trimmer)

U1	24				
Bottom thread trimmer / Auto-lifter	Air-blow type wiper	MC35 MC36	Air consumption dm <sup>3</sup> /min (ANR)	Compressed air MPa	
			182	0.5	
			637	0.5	

U1	25	Air consumption	Compressed air MPa	
Top and bottom thread trimmer / Auto-lifter	Air-blow type wiper	dm³/min (ANR)		
			0.7	
			182	0.5
			456	0.5
			637	







RE005 REG.NO.JSAE389 089

JUKI CORPORATION HEAD OFFICE
The environmental management system to promote and conduct of the technological and technical research, the development and design of the products in which the environmental impact is considered.

The system of the one of the industrial search of the considered of the one of the industrial sewing machines, in the research, development, design, distribution, sale and maintenance service of the industrial sewing machines, household sewing machines and industrial-use robots, etc. and in the sale and maintenance service of the data entry system and in the purchase, distribution and sale of the household commodities including the healthcare products.



® 8-2-1, KOKURYO-CHO, CHOFU-SHI, TOKYO 182-8655, JAPAN PHONE: (81) 3-3480-2357, 2358

FAX: (81) 3-3430-4909, 4914

http://www.juki.com

\* Specifications and appearance are subject to change without prior notice for improvement. \* Read the instruction manual before putting the machine into service to ensure safety.

\* This catalogue prints with environment-friendly soyink on recycle paper.